A Preliminary Examination of Lane Keeping Support Systems

SAE Government / Industry Meeting January 28, 2010

Garrick J. Forkenbrock National Highway Traffic Safety Administration





What Crashes Can LDW / LKS Address?

- ▲ The 2004 GES crash data contain 5,942,000 police reported crashes that involved at least one light vehicle
- ▲ Using these crash data, Najm, et al. have identified three common pre-crash scenarios relevant to LDW and LKS
- ▲ Frequency and cost of these crashes = high societal harm

Scenario	Frequency ; Rank Order	Economic Cost (\$); Rank Order	Functional Years Lost (Harm Metric); Rank Order
Road Edge Departure Without Prior	975,000;	9,005,000,000;	270,000;
Vehicle Maneuver	5 th	3rd	2 nd
Vehicle(s) Not Making a Maneuver –	124,000;	6,407,000,000;	206,000;
Opposite Direction	<i>15th</i>	7 th	4 th
Vehicle(s) Drifting – Same Direction	98,000;	1,383,000,000;	37,000;
	<i>17th</i>	<i>17th</i>	<i>17th</i>





System Overview

- ▲ Lane Keeping Support (LKS) is an extension of lane departure warning (LDW) technology
 - Cameras used to track lane lines
 - LKS requires more hardware than LDW
- ▲ Key difference: while LDW warns the driver if they breach their lane, LKS attempts to <u>actively</u> help the vehicle maintain and/or reestablish lane position
 - LKS expected to have greater effectiveness than LDW
 - LKS is not necessarily "lane centering"

LKS systems do not necessarily include separate LDW alerts





How Does LKS Work?

- LKS interventions are presently executed in one of two ways
 - Automatic brake intervention
 - Brake torque applied at one or more wheels
 - Used to create a yaw moment
 - Use of the vehicle's steering system to automatically turn the steering wheel in the necessary direction
- ∧ Other options may appear in the future
 - Active differentials
 - Sophisticated all-wheel drive systems





Vehicles Equipped with LKS

▲ Thus far, the only vehicles sold in North America with LKS are select Infiniti and Toyota/Lexus models



2010 Toyota Prius

2008 Infiniti EX35

- ▶ Intended to assist the driver, not to provide autonomous control
- Some vehicle manufacturers offer LKS in other markets





2009 LKS Test Track Evaluation

- - NCAP LDW test courses; single lane line markings
 - Lanes delineated with two solid white lines
 - Steering capable of producing low to high lateral velocities
- - 500 m nominal radii (ISO/WD 11270)
 - Lanes delineated with solid white markings (one and two lines)
 - Straight-to-curve transitions
 - Lane position established, steering released
- ▲ 35, 45, 55, 65 mph test speeds (except NCAP course)
- ▲ Left and right departures
- ▶ Prohibited operation tests (turn signal-based)



Preliminary Results





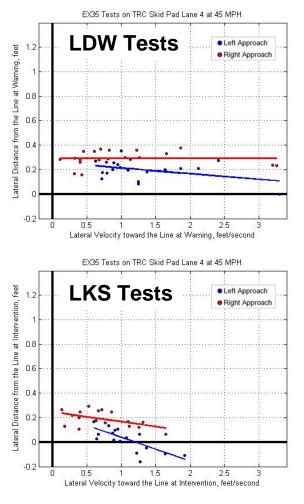
Straight Lane Performance

- ▲ For the vehicles tested, LKS interventions occurred after the audible LDW alerts
- Substitution Series Constraints Series Constraints Series Constraints Series Constraints Series Constraints Series Constraints Series Seri
- ▲ LKS interventions often produced secondary departures
 - Effect observed with steering and brake-based interventions
 - Typically invoked subsequent LKS interventions
- Some secondary interventions were unable to effectively manage the LKS-induced departures
 - Example: The LKS intervention found to prevent a right side departure produced a left-side departure later down the road.

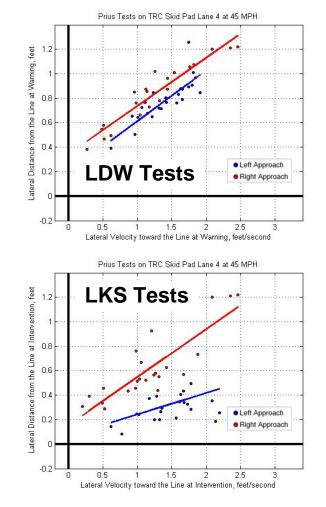




LDW vs. LKS Intervention Comparison (45 mph, Two Solid White Lane Lines)



2008 Infiniti EX35



2010 Toyota Prius

www.nhtsa.gov



Straight Lane Performance Example

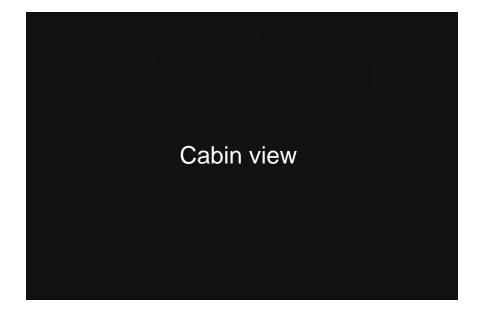
Straight Road, Single Lane Line NCAP LDW Course (TRC Vehicle Dynamics Area)

Straight Road, Two Lane Lines (TRC Skid Pad Lane 4)





Ping Pong Example When should LKS systems "time out"?



Outside view. Test has multiple LKS interventions, concludes with a lane departure.





Curved Lane Performance

- LKS was unable to effectively mitigate straight-to-curved road lane departures
 - Departures occurred almost immediately after the transition
- ▲ Inconsistent low lateral velocity performance
 - Low lateral velocity tests first required the driver establish lane position
 - Important to avoid the rapid release of the steering wheel
 - Steering-based performance found to be better than that observed for brake-based operation
 - Very few curve-based departures were actually prevented by LKS
- ∧ No LKS-induced secondary departures were produced





Curve Performance Example 500m Radius

Without an initial steering input

With an initial steering input





Concluding Remarks





Concluding Remarks (continued)

▶ LKS is a new technology with low market penetration

- Population of vehicles so-equipped is very limited
- Intervention strategies have not yet converged
- Control authority of contemporary systems appears to be low
- Many factors must be considered when estimating LKS safety benefits
 - Test track performance
 - Real world effectiveness







Concluding Remarks (continued)

More a second and a second a s

- Percent of time the system is tracking the travel lane correctly
- ▲ Effect of environmental factors must be quantified
 - Glare
 - Lane line quality
 - Pavement cracks
 - Test surface grade
 - Crosswinds



- ▲ Difficult to accurately assess real world performance within the confines of a test track
 - Field operational tests (FOT) better suited to this quantification





Concluding Remarks (continued)

- NHTSA is presently considering the most appropriate way to objectively quantify LKS performance
 - Test procedures
 - Evaluation metrics
 - Operational limits
- ▲ Test track performance expected to coincide with driver interface assessment
 - Should the driver be alerted when an LKS intervention occurs?
 - What should the relationship between LKS and LDW be?
 - Driver understanding and acceptance are important considerations

▲ An agency decision point on LKS is expected in 2011





Contact Information

- ▲ Garrick J. Forkenbrock
 - NHTSA Vehicle Research and Test Center
 - garrick.forkenbrock@dot.gov
- ▲ James M. Funke
 - NHTSA Applied Vehicle Safety Research
 - james.funke@dot.gov
- - Transportation Research Center, Inc.
 - bob.jones@dot.gov



